

## 

#### Terms and Conditions .....2

EXAIR Optimization3
Electronic Flow Control4
Digital Sound Level Meter 6
Ultrasonic Leak Detector7
Digital Flowmeter
Air Knives11
Super Air Knife11
PVDF Super Air Knife
Universal Air Knife Mounting System 20
Long Super Air Knife
Standard Air Knife
Full-Flow Air Knife
Air Wipes
Super Air Wipes
Standard Air Wipes 33
Air Amplifiers35
Super Air Amplifiers
Adjustable Air Amplifiers 41
Air Nozzles and Jets43
Air Nozzles
Super Air Nozzles
Air Jets
High Force Air Nozzles
Large Super Air Nozzles
Super Air Nozzle Clusters 56
Stay Set Hoses
Stay Set Hoses
Atomizing Nozzles59 Internal Mix Narrow Angle Round
Atomizing Nozzles
Atomizing Nozzles59 Internal Mix Narrow Angle Round Atomizing Nozzles60 Internal Mix Wide Angle Round
Atomizing Nozzles
Atomizing Nozzles       .59         Internal Mix Narrow Angle Round Atomizing Nozzles       .60         Internal Mix Wide Angle Round Atomizing Nozzles       .61         Internal Mix Hat Fan Atomizing Nozzles       .62         External Mix Round Atomizing Nozzles       .63         External Mix Narrow Angle Flat Fan Atomizing Nozzles       .64         External Mix Narrow Angle Flat Fan Nozzles, .65       .65         Siphon Fed Round Atomizing Nozzles       .66         No Drip Internal Mix Narrow Angle Round Atomizing Nozzles       .68         No Drip Internal Mix Wide Angle Round Atomizing Nozzles       .68         No Drip Internal Mix Kide Angle Round Atomizing Nozzles       .68         No Drip Internal Mix Kide Angle Round Atomizing Nozzles       .68
Atomizing Nozzles
Atomizing Nozzles       .59         Internal Mix Narrow Angle Round Atomizing Nozzles       .60         Internal Mix Wide Angle Round Atomizing Nozzles       .61         Internal Mix Haf Fan Atomizing Nozzles       .62         External Mix Round Atomizing Nozzles       .62         External Mix Narrow Angle Flat Fan Atomizing Nozzles       .64         Siphon Fed Round Atomizing Nozzles       .66         Siphon Fed Round Atomizing Nozzles       .66         No Drip Internal Mix Narrow Angle Round Atomizing Nozzles       .68         No Drip Internal Mix Wide Angle Round Atomizing Nozzles       .68         No Drip Internal Mix Wide Angle Round Atomizing Nozzles       .68         No Drip Internal Mix Kita Fan Atomizing Nozzles       .68         No Drip Internal Mix Kita Fan Atomizing Nozzles       .68         No Drip Internal Mix Karow       .68         No Drip Internal Mix Karow       .68         No Drip External Mix Karow       .68         No Drip External Mix Raund Atomizing Nozzles       .68         No Drip External Mix Narow       .68         No Drip
Atomizing Nozzles       .59         Internal Mix Narrow Angle Round Atomizing Nozzles       .60         Internal Mix Wide Angle Round Atomizing Nozzles       .61         Internal Mix Har Fan Atomizing Nozzles       .62         External Mix Round Atomizing Nozzles       .63         External Mix Narrow Angle Flat Fan Atomizing Nozzles       .64         External Mix Wide Angle Flat Fan Nozzles       .65         Siphon Fed Flat Fan Atomizing Nozzles       .66         Siphon Fed Flat Fan Atomizing Nozzles       .68         No Drip Internal Mix Wide Angle Round Atomizing Nozzles       .68         No Drip Internal Mix Kita Fan Atomizing Nozzles       .68         No Drip Internal Mix Ruide Angle Round Atomizing Nozzles       .68         No Drip Internal Mix Ruide Angle Round Atomizing Nozzles       .68         No Drip Internal Mix Ruide Angle Round Atomizing Nozzles       .68         No Drip Internal Mix Ruide Angle Round Atomizing Nozzles       .68         No Drip External Mix Round Atomizing Nozzles       .68         No Drip External Mix Round Atomizing Nozzles       .68
Atomizing Nozzles       .59         Internal Mix Narrow Angle Round Atomizing Nozzles       .60         Internal Mix Wide Angle Round Atomizing Nozzles       .61         Internal Mix Wide Angle Round Atomizing Nozzles       .61         Internal Mix Rat Fan Atomizing Nozzles       .62         External Mix Narrow Angle Flat Fan Atomizing Nozzles       .64         External Mix Wide Angle Flat Fan Nozzles       .65         Siphon Fed Flat Fan Atomizing Nozzles       .66         No Drip Internal Mix Narrow Angle Round Atomizing Nozzles       .68         No Drip Internal Mix Klat Fan Atomizing Nozzles       .68         No Drip Internal Mix Klat Fan Atomizing Nozzles       .68         No Drip Internal Mix Klat Fan Atomizing Nozzles       .68         No Drip External Mix Rund Atomizing Nozzles       .68         No Drip External Mix Warrow Angle Flat Fan Atomizing Nozzles       .68         No Drip External Mix Narrow Angle Flat Fan Atomizing Nozzles       .68         No Drip External Mix Wide Angle Flat Fan Atomizing Nozzles       .68         No Drip External Mix Wide Angle Flat Fan Atomizing Nozzles       .68         No Drip External Mix Wide Angle Flat Fan Atomizing Nozzles       .68
Atomizing Nozzles       .59         Internal Mix Narrow Angle Round Atomizing Nozzles       .60         Internal Mix Wide Angle Round Atomizing Nozzles       .61         Internal Mix Hat Fan Atomizing Nozzles       .62         External Mix Round Atomizing Nozzles       .63         External Mix Narrow Angle Flat Fan Atomizing Nozzles       .64         External Mix Narrow Angle Flat Fan Nozzles       .65         Siphon Fed Round Atomizing Nozzles       .64         External Mix Wide Angle Flat Fan Nozzles       .65         No Drip Internal Mix Narrow Angle Round Atomizing Nozzles       .68         No Drip Internal Mix Wide Angle Round Atomizing Nozzles       .68         No Drip Internal Mix Wide Angle Round Atomizing Nozzles       .68         No Drip Internal Mix Klat Fan Atomizing Nozzles       .68         No Drip Internal Mix Round Atomizing Nozzles       .68         No Drip External Mix Round Atomizing Nozzles       .68         No Drip External Mix Narrow Angle Flat Fan Atomizing Nozzles       .68         No Drip External Mix Wide Angle Flat Fan       .68         No Drip External Mix Wide Angle Flat Fan       .68         No Drip External Mix Wide Angle Flat Fan       .68

Safety Air Guns70
Chip Shields
Precision Safety Air Guns
Soft Grip Safety Air Guns
Heavy Duty Safety Air Guns
🗱 Super Blast Safety Air Guns
Static Eliminators77
Super Ion Air Knife
Power Supplies
Standard Ion Air Knife
lonizing Bars87
Super Ion Air Wipes
lon Air Cannon
lon Air Gun 93
lon Air Jet
Stay Set Ion Air Jet
lonizing Point97
Static Meter, AC Sensor
E-Vac <sup>®</sup> Vacuum Generators99
How to Build an E-Vac System
In-Line
Modular
Adjustable105
Vacuum Cups
Air Operated Conveyors 111
Line Vac
Threaded Line Vac
Heavy Duty Line Vac
Light Duty Line Vac
Industrial Housekeeping123
Reversible Drum Vac
Chip Trapper
Chip Vac
Heavy Duty Dry Vac
Heavy Duty HEPA Vac
Vac-u-Gun
Deep Hole Vac-u-Gun
Vortex Tubes & Spot Cooling 137
Vortex Tubes 137
Adjustable Spot Cooler
Mini Cooler
Cold Gun Aircoolant Systems 149
Cabinet Cooler® Systems153
NEMA 12, 4 and 4X 155
Electronic Temperature Control 158
Accessories162
Silencing Mufflers
Filters
Regulators 165
Valves, Swivels, Thermostats 166
Magnetic Bases, Stay Sets, Hoses 167
Magnetic bases, stay sets, noses 107
Receiver Tank, Fittings

Page 3	<b>EXAIR Optimization</b> Minimize Compressed Air Use and Detect Wasteful Leaks	
Page 11	<b>Air Knives</b> Blowoff, Clean, Dry and Cool with Less Noise and Air Consumption	
Page 29	<b>Air Wipes</b> Blowoff, Dry, Clean and Cool Pipe, Cable, Extruded Shapes and Hose	<b>\$</b>
Page 35	<b>Air Amplifiers</b> Vent, Exhaust, Cool, Dry and Clean - with No Moving Parts	
Page 43	Air Nozzles and Jets Reduce Noise Levels and Air Costs on Blowoff Operations	
Page 59	Atomizing Nozzles All Stainless Steel Construction for Durability and Corrosion Resistance!	
Page 70	Safety Air Guns Safety Air Guns Use Engineered Air Nozzles for High Performance	
Page 77	Static Eliminators Eliminate Static Electricity, Dust and Shock Hazard	
Page 9:	<b>E-Vac® Vacuum Generators</b> Vacuums for Lifting, Clamping, Mounting and Placement	T
Page 111 Page 9:	Vacuums for Lifting, Clamping,	
Page 123 Page 111 Page 9	Vacuums for Lifting, Clamping, Mounting and Placement Air Operated Conveyors Convey Parts, Materials and	
Page 137 Page 123 Page 111 Page 99	Vacuums for Lifting, Clamping, Mounting and Placement Air Operated Conveyors Convey Parts, Materials and Waste - with No Moving Parts Industrial Housekeeping Reliable Vacuums for Chip Removal,	
Page 149 Page 137 Page 123 Page 111 Page 91	Vacuums for Lifting, Clamping, Mounting and Placement Air Operated Conveyors Convey Parts, Materials and Waste - with No Moving Parts Industrial Housekeeping Reliable Vacuums for Chip Removal, Liquid Transfer and Cleaning Vortex Tubes and Spot Cooling Cold Air for Industrial Spot Cooling	
Page 153 Page 149 Page 137 Page 123 Page 111 Page 91	Vacuums for Lifting, Clamping, Mounting and Placement Air Operated Conveyors Convey Parts, Materials and Waste - with No Moving Parts Industrial Housekeeping Reliable Vacuums for Chip Removal, Liquid Transfer and Cleaning Vortex Tubes and Spot Cooling Cold Air for Industrial Spot Cooling Problems Cool Gun Aircoolant Systems Cool Machining Operations with	

# Terms and Conditions (U.S. and Canada Only)

Terms: Net 30 days upon credit approval, Visa, MasterCard, Discover and American Express.



ICC (International Chamber of Commerce) INCOTERM 2010: EX WORKS (EXAIR Corporation, 11510 Goldcoast Dr., Cincinnati, Ohio 45249, USA.)

**Delivery:** All cataloged products are shipped from stock, via U.P.S. within 24 hours after receipt of order. Priority shipment is available upon request.

Ordering: Call 1-800-903-9247 or 513-671-3322 Worldwide 8:00 a.m. to 5:00 p.m. ET (Mon. - Fri.) Fax toll frez 1-866-329-3924 or 513-671-3363 Worldwide E-mail: orders@exair.com www.exair.com (scure web site)

#### Remit to address (payments only):

EXAIR Corporation Location 00766 Cincinnati, Ohio 45264-0766

Tax: Sales and use tax, where applicable, are not included.

Technical Assistance: Please call our Application Engineering Department, 1-800-90-EXAIR (1-800-903-9247).

Warranty: 5 Year "Built To Last" Warranty against defects in workmanship and materials on all compressed air products\*. Defective products must be returned



freight prepaid for repair or replacement at our option. This warranty applies under conditions of normal use, but does not apply to defects that result from intentional damage, negligence, unreasonable use, wear or exposure.

\*5 Year Warranty applies to compressed air products only.

RANTY A 1 Year Warranty applies to all accessories and electrically powered products.

EXAIR's Unconditional Guarantee: Extends to all U.S. and Canadian customers and includes invoiced U.P.S. Ground Service shipping charges. Products returned after the 30 day guarantee period are subject to a 15% restocking charge. Products must be returned freight prepaid.



# EXAIR unconditionally guarantees its cataloged products for 30 days.

If you are not satisfied for any reason within that time, you may return the product for full credit with no restocking charge.



 Phone Number:
 (513) 671-3322

 Fax Number:
 (513) 671-3363

 E-mail:
 techelp@exair.com

 Web Site:
 www.exair.com

OSHA and CE Compliance: EXAIR compressed air products comply with OSHA's Safety Requirements, the EU General Product Safety Directive (2001/95/EC) and meet the noise limitation requirements of the EU Machinery Directive (2006/42/EC). EXAIRS Electronic Flow Control and Electronic Temperature Control meet the low voltage standards of the EU Low Voltage Directive (2006/95/EC). They help companies comply with the Noise Directive (2003/10/EC) along with pending changes to the workplace noise requirements due to the implementation of the Physical Agents Directive (2003/10/EC). These directives are non-marking directives and do not allow display of the CE mark. Some EXAIR products display the CE mark where there are applicable directives. All sound level measurements are taken at 3 feet away.

RoHS: Electrical portions of EXAIR's static eliminators, EFC, ETC, solenoid valves, and thermostats comply with the RoHS (Restriction of Hazardous Substances) Directive 2002/95/EC, including the amendment outlined in the European Commission decision L 214/65.

Reach: Per Regulation (EC) No 1907/2006 Title I, Article 3, paragraph 3, the European Union has recently enacted legislation to register chemicals and substances imported into the EU to ensure a high level of protection of human health and the environment.

Per Title II, Article 7, paragraph 1, articles (products) must be registered when a substance is intended to be released under normal or reasonably foresceable conditions of use and it is present in those articles in quantities totaling over 1 metric ton per producer or importer per year. Registration of EXAIR products is not required since they do not contain substances that are intentionally released.

Copyright Restrictions: The content of the EXAIR Catalog, including all photos, graphics, drawings and arrangements are proprietary to EXAIR Corporation and are protected by the United States and international copyright and trademark laws. You are authorized to use the contents of the EXAIR Catalog for personal use or as ir relates to your role as a current or prospective customer of EXAIR. The contents of this catalog may not be copied or modified for any type of publication or distribution without the prior written consent of EXAIR Catoporation. The content of the EXAIR Catalog is the intellectual property solely of the EXAIR Corporation with no rights transferred to other parties. No part of this catalog may be reproduced for any commercial purposes without the express authorization in writing by the EXAIR Corporation.

Trademarks: "EXAIR", "Cabinet Cooler", "E-Vac", "Intelligent Compressed Air", and "Compressed Air Intelligence" are registered trademarks of the EXAIR Corporation. The EXAIR logo, product names, designs and descriptive phrases are trademarked by EXAIR Corporation. These trademarks may not be used without prior written permission of the EXAIR Corporation.

EFC, Digail Howmere, Digital Sound Level Merer, High Power Cold Cam, Super Air Knife, Standand Air Knife, Full-Flow Air Knife, Air Cannon, Super Air Amplifer, Adjunable Air Amplifer, Super Air Nozzle, Micco Air Nozzle, High Power Safery Air Nozzle, Super Star Styper, Sar Markan, Super Jon Xir, Sandard Air Wipe, Super Lon Air Markanda Lon Air Knife, Sandard Lon Weng, Super Lon Air Witpe, Ion Air Cannon, Ion Air Jen, Ionzing Diotts, Stary Set Ion Air Jen, Line Vac, Chip Vac, Heavenshel Chan, Markan Chan, Jen Karl, Starkand Lon Air Knife, Sandard Air Wipe, Super Lon Air Markand, Sandard Lon Air Knife, Sandard Lon Weng, Sandard Air Wipe, Super Lon Warkand, Sandard Air Wipe, Super Lon Air Markand, Sandard Lon Air Knife, Sandard Air Wipe, Super Lon Air Markand, Sandard Lon Air Knife, Sandard Air Wipe, Super Lon Air London, Jon Air London, Jon Air London, Jon Kari, Sandard Air Wipe, Super Lon Air Markand, Sandard Air Wipe, Super Lon Air Canno, Ion Air King, Sandard Air Wipe, Super Lon Air Canno, Jon Air London, Jon Air London, Jon Air Canno, Jon Air London, Jon Air Canno, Jon Air King, Sandard Air Warkand, Sandard Air Markand, Sandard Air Markand, Sandard Air Warkand, Sandard Air Markand, Sandard Air Warkand, Sanda



Intelligent Compressed Air<sup>®</sup> products are identified throughout this catalog that can help your plant save tens of thousands of dollars over the course of a single year. <u>The</u> <u>Best Practices for Compressed Air Systems</u> manual published

by the Compressed Air Challenge<sup>+</sup> recommends products like the Super Air Knife<sup>+\*</sup>, Super Air Amplife<sup>+\*</sup>, and the family of Super Air Nozzles<sup>+\*</sup> for energy conservation. Many of the products shown offer unique ways to solve common industrial problems using compressed air. Compressed Air Challenge is a registered trademark of Compressed Air Challenge, Inc.



EXAIR has partnered with Energy Star, a voluntary program of the U.S. Department of Energy and the Environmental Protection Agency. Energy Star offest energy efficient solutions to help save money while protecting the environment for future generations. EXAIR has implemented improved energy management practices and technologies throughout our facility, including energy efficient lighting, HVAC systems, and electronic thermostats. EXAIR's participation in this program underscores our commitment to conserving energy.

EXAIR products are subject to ongoing development. Specifications are subject to change without notice. Some products in this catalog are covered by U.S., Patent #5402388, #8153001 and #8268179 and others may be U.S. Patent Pending. Copyright ©2013 EXAIR Corporation. All Rights Reserved.









roduct

# Line Vac<sup>™</sup>

### Convey parts, materials, waste - with no moving parts!

- High Conveying Rates!
- 🖌 Ideal For Long Distance!
- Mounting Brackets Available!

### What Is The Line Vac?

A fast, low cost way to convey:

- Plastic pellets
- Scrap trim
- Textiles
- Bulk solids
- Food products
- Chips

- Paper Pills/tablets
- Small parts
- Shavings .
- Sawdust
- Granules



www.exair.com/lvvideo.htm

### Why The Line Vac?

EXAIR's compressed air operated Line Vac connects to standard hose or tube to create a powerful in-line conveyor. The compact design features large throat diameters for maximum throughput capability. Eleven sizes in aluminum and ten in stainless steel are suited to a wide variety of transfer applications.

Line Vac conveyors are ideal for moving large volumes of material over long distances. A small amount of compressed air is injected through directed nozzles to produce a vacuum on one end and high output flows on the other, with instantaneous response. The material flow rate is easily controlled with a pressure regulator. An optional bracket permits easy mounting. No moving parts or electricity assures maintenance free operation.

### **Applications**

- Hopper loading
- Fiber tensioning
- Material conveying
- Waste/trim removal
- Chip removal
- Part transfer
- Filling operations

### Advantages

- Compact
- Ouiet
- No moving parts
- Fits standard hose or tube
- Aluminum or stainless steel
- Eleven sizes
- High throughput capability



NABRANT



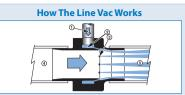
A Model 6084 2" (51mm) Line Vac transports scrap cellophane trim to a waste barrel.



The Model 6083 1-1/2" (38mm) Line Vac conveys plastic granules to the gravity feed hopper on an extruder.







Compressed air flows through the inlet (1) into an annular plenum chamber (2). It is then injected into the throat through directed nozzles (3). These jets of air create a vacuum at the intake (4) which draws material in and accelerates it through the unit (5) for conveying over long vertical or horizontal distances.

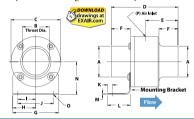


Line Vacs are available in many sizes in both aluminum and stainless steel.

### **Line Vac Conveying Rates**

Line Vac is available in a number of styles, materials, and sizes. Each has a large, smooth, straight bore that allows as much material to pass through as possible. Infinite control of the flow rate through the Line Vac can be controlled by a pressure regulator. Kits include a pressure regulator that is sized properly for flow.

The actual conveying rate is affected by the size, mass and geometry of the part to be conveyed along with the length, lift and number of bends in the hose, tube or pipe. These variables make it difficult to determine the exact conveying rate for any product, however, the Application Engineers can assist you by comparing the material you want to convey with something that has already been tested.



							Line V	ac Dir	nensi	ons										
	Line Vac Mode	ls	Ho	ise Size																
Alum.	St. St.	Heavy Duty		A	В	с	D	E	F	G	н	1	J	ĸ	L	м	Ν	0	Р	
6078	6058	N/A	in	0.38	0.19	1	2.18	1	0.63	1.25	0.62	0.41	0.82	0.17	1.13	0.06	1.07	0.18	1/8	
0078	0058	N/A	mm	10	5	25	55	25	16	32	16	10	21	4	29	2	27	5	NPT	
6079	6059	N/A	in	0.50	0.31	1.25	2.62	1.23	0.75	1.25	0.63	0.34	0.68	0.13	1	0.06	1.18	0.16	1/8	
0079	6039	N/A	mm	13	8	32	66	31	19	32	16	9	17	3	25	2	30	4	NPT	
	6060, 6060-		in	0.75	0.50	1.88	3.88	1.88	1	2	1	0.76	1.52	0.25	1.38	0.06	1.44	0.20	1/4	
6080	316, HT6060, HT6060-316	150075	mm	19	13	48	99	48	25	51	25	19	39	6	35	2	37	5	NPT	
	6061, 6061-		in	1	0.75	2.13	3.88	1.88	1	2	1	0.65	1.30	0.26	1.32	0.06	1.56	0.20		
6081	316, HT6061, HT6061-316	150100	mm	25	19	54	99	48	25	51	25	17	33	7	34	2	40	5	1/4 NPT	
	6062, 6062-	062, 6062-	in	1.25	1	2.38	3.88	1.88	1	2.50	1.25	1	2	0.31	1.61	0.06	1.68	0.28	1/4	
6082	316, HT6062, HT6062-316		150125	mm	32	25	61	99	48	25	64	32	25	51	8	41	2	43	7	NPT
	6063, 6063-		in	1.50	1.25	2.75	4.38	2.13	1.25	2.50	1.25	0.86	1.73	0.25	1.44	0.06	1.88	0.28	2.10	
6083	316, HT6063, HT6063-316	150150	mm	38	32	70	111	54	32	64	32	22	44	6	37	2	48	7	3/8 NPT	
	6064, 6064-		in	2	1.75	3.25	4.38	2.13	1.25	3	1.50	1.17	2.34	0.28	1.48	0.06	2.13	0.28	2.10	
6084	316, HT6064, HT6064-316	150200	mm	51	45	83	111	54	32	76	38	30	59	7	38	2	54	7	3/8 NPT	
6085	6065	N/A	in	2.50	2.25	3.75	4.38	2.13	1.25	3	1.50	1	2	0.31	1.44	0.06	2.38	0.28	3/8	
6085	0005	N/A	mm	64	57	95	111	54	32	76	38	25	51	8	37	2	60	7	NPT	
6086	6066	N/A	in	3	2.75	4.25	5.63	2.75	1.75	3.25	1.63	1.20	2.41	0.41	1.44	0.06	2.63	0.28	1/2	
0080	0000	N/A	mm	76	70	108	143	70	45	83	41	31	61	10	37	2	67	7	NPT	
6087	6067	N/A	in	4	3.75	5.25	5.63	2.75	1.75	3.25	1.63	1.34	2.70	0.31	1.59	0.06	3.13	0.28	1/2	
0087	6067	N/A	mm	102	95	133	143	70	45	83	41	34	69	8	40	2	80	7	NPT	
6088	N/A	N/A	in	5	4.75	6.25	5.63	2.75	1.75	4.13	2.06	1.70	3.47	0.33	1.52	0.06	3.63	0.28	1/2	
0000	N/A	N/A	mm	127	121	159	143	70	45	105	52	43	88	8	39	2	92	7	NPT	





### **Line Vac**

### **Line Vac Performance**

80 PSIG (5.5 BAR)	A Consu	ir mption	Vacuum			
Model	SCFM	SLPM	"H_0	kPa		
6058, 6078	5.60	158	-120	-29.9		
6059, 6079	7	198	-100	-24.9		
6060, HT6060, 6060-316, HT6060-316, 6080	10.70	303	-72	-18		
6061, HT6061, 6061-316, HT6061-316, 6081	14.70	416	-42	-11		
6062, HT6062, 6062-316, HT6062-316, 6082	25.90	733	-42	-11		
6063, HT6063, 6063-316, HT6063-316, 6083	33	934	-36.8	-9		
6064, HT6064, 6064-316, HT6064-316, 6084	45	1,274	-28.5	-7		
6065, 6085	58.50	1,656	-23.5	-6		
6066, 6086	68.50	1,939	-14.7	-4		
6067, 6087	95	2,690	-13.6	-3.4		
6088	128	3,625	-10.5	-2.6		

### **Selecting The Right Model**

Line Vac is available in a wide range of sizes to fit your application. Some of the criteria used to select the proper model are:

- Diameter of parts being conveyed
- Diameter of hose or tube
- Rate (weight or volume)
- Stainless steel (Type 303 and 316) or aluminum

Aluminum is the economical choice for general purpose conveying. Our standard stainless steel models (Type 303) offer good corrosion resistance and are ideal for food service, abrasive or corrosive applications. For critical applications including certain foods and pharmaceutical products, Type 316 stainless steel models provide excellent corrosion resistance.



A 316 Stainless Steel Line Vac is used by a pharmaceutical company to convey pills and tablets to a packaging station.



Line Vac Kits include a Line Vac, mounting bracket, filter separator and pressure regulator (with coupler).

Sound levels for the individual Line Vac units are not provided. The length, bends and configuration of the hose, tube or pipe used in conjunction with the Line Vac to form the complete conveying system will determine the actual sound levels (which can vary greatly).

Line Vac Comparison										
Material Type	Temperature Rating	Corrosion Resistance								
Aluminum Line Vac	275°F (135°C)	Fair								
Stainless Steel Line Vac (Type 303)	400°F (204°C)	Good								
Stainless Steel Line Vac (Type 316)	400°F (204°C)	Excellent								
High Temperature Stainless Steel Line Vac (Type 303)	900°F (482°C)	Good								
High Temperature Stainless Steel Line Vac (Type 316)	900°F (482°C)	Excellent								
Heavy Duty Line Vac Hardened Alloy Construction	400°F (204°C)	Good								

The High Temperature Line Vac models are suited for temperatures up to 900°F (482°C). Frequently used for sampling hot flue gases, this High Temperature Line Vac can resist back pressure from long pipe lengths with numerous bends. The Heavy Duty Line Vac shown on page 119 moves the highest volumes and resists wear.



High Temperature Line Vacs can resist temperatures to 900°F (482°C) and are available from stock in hose or threaded models.

For assistance with product selection, contact an Application Engineer at 1-800-903-9247.



11510 Goldcoast Drive • Cincinnati, OH 45249-1621 • Phone (513) 671-3322 FAX (513) 671-3363 • E-mail: techelp@exair.com • www.exair.com



Air Operat Conveyor

### Line Vac

### **Clear PVC Hose**

EXAIR stocks 3/8" (10mm), 1/2" (13mm), 3/4" (19mm), 1" (25mm), 1-1/4" (32mm), 1-1/2" (38mm), 2" (51mm), 2-1/2" (64mm) and 3" (76mm) I.D. PVC hose in lengths up to 50' (15.2m). Ideal for conveying applications, the hose is very flexible and has a smooth internal bore that eliminates material build up. The reinforced heavy wall of this clear hose provides visual confirmation that the material is moving when air is supplied to the Line Vac. Temperature rating is -4 to 150°F (-20 to 66°C).



### **Special Line Vacs**

EXAIR manufactures special Line Vacs suited to specific application requirements. Configurations and materials can be made to facilitate your requirements.

The Line Vac can be engineered to retrofit existing machinery. The Line Vac (shown below) has special flanges that permit direct mounting to a machine used in the manufacturing of silicon wafers for the semiconductor industry.



A special 3/4" (19mm) Stainless Steel Line Vac evacuates fumes from a silicon wafer etching operation.

This flanged Line Vac is used to remove acidic vapors resulting from surface etching of the silicon wafer. Ordinarily, EXAIR's Stainless Steel Air Amplifier would have been used since it moves much higher volumes of air. In this case, the Line Vac was the better choice since the exhaust piping was long with many bends that would have created high back pressure. The directed nozzles of the Line Vac overcome this downstream resistance.



This special 1-1/2" (38mm) Line Vac is made of PVDF to withstand a chloride washdown.

The special flanged Line Vac (shoum above) is made of PVDF, a plastic that has high chemical resistance. In this case, the 1-1/2" (38mm) Line Vac was regularly exposed to a chloride wash, a chemical that would corrode stainless steel. QF flanges were provided on each end to allow easy removal of the conveying hoses for cleaning purposes.



This special Line Vac is used to fill small packets.

Filling small packets with fine powders or granulated materials such

as salt or sugar is done using small tubes that are gravity fed from a hopper. This works well when the material is dry, however, moist materials would often pack the tube, blocking the flow. The special funnel shaped Line Vac (shown battom center) created a suction on the existing tube to permit continuous product flow.



A special miniature Line Vac used to vacuum microscopic debris measures the same size as a penny!

The special miniature Line Vac with barb fittings (shown above) was designed for a manufacturer of integrated circuit chips. It was used to remove microscopic debris during the chip making process. This small Line Vac generated high vacuum and was the perfect configuration for the confined working space. It has also been used by another manufacturer to vacuum liquid and chips from small drilled holes.



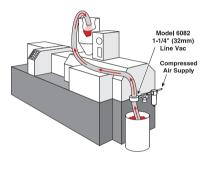


### **Refilling A Vibratory Bowl**

The Problem: A manufacturer of metal products deburrs aluminum sleeves in a vibratory bowl filled with abrasive media. As the parts complete the deburring cycle, they are discharged to a screened bed. The abrasive media drops through the bed and the finished parts roll into a box. Refilling the bowl was a back breaking operation that required repetitious lifting of heavy buckets.

The Solution: A Model 6064 2" (51mm) Stainless Steel Line Vac was installed on the vibratory bowl. In minutes, the media was conveyed back up to the bowl through a hose without the heavy lifting.

### **Conveying Plastic Pellets**



Model 6064 2' (51mm) Line Vac Compressed Air Supply

**Comment:** The ability to convey the abrasive media with air was the key to success. The Line Vac is easy to use, and in this case, was the best choice since it will hold up better to the abrasive media conveyed through it.

The Problem: Injection molding machines transform plastic pellets into various plastic products. The pellets are gravity fed from a hopper on top of the machine. The "bucket and ladder" method of replenishing the hopper was inefficient and expensive.

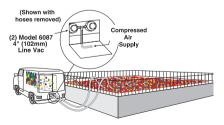
The Solution: A Model 6982 1-1/4" (32mm) Line Vac Kit was used to convey the pellets up to the hopper. The mounting bracket included with the kit was used to secure the Line Vac to the machine. A filter assured no contamination of the plastic material and a regulator controlled the plastic flow rate.

**Comment:** Unlike mechanical transfer systems that break down or wear out, the **Line Vac has no moving parts.** This low cost method of conveying also gives precise control of material flow into the hopper.

### **Sanitizing Playland Balls**

The Problem: Fast food restaurants and fun centers often include a cage full of plastic balls for the kids to romp around in. The balls were periodically cleaned by a service using truck mounted sanitizing equipment. Service personnel would scoop the balls into nets, carry them to the truck for washing, then lug them back to the cage a tedious and time consuming job.

The Solution: An air compressor powering (2) Model 6087 4" (102mm) Aluminum Line Vacs was installed on the truck. With hose attached to the first Line Vac, the balls were vacuumed out of the cage and into the washer. Once sanitized, a second Line Vac and hose transferred them back to the cage. Cleaning time and expense were reduced dramatically.



Comment: The compact design and simplicity of operation were the keys to success in this application. The Line Vac also features large throat diameters for maximum throughput capability - like the large plastic balls.





### Line Vac

	Line Vac Only Models														
Inlet/Outlet Diameter	Aluminum Line Vac Model	Type 303 Stainless Steel Line Vac Model	Type 316 Stainless Steel Line Vac Model	High Temperature Type 303 Stainless Steel Line Vac Model	High Temperature Type 316 Stainless Steel Line Vac Model										
3/8" (10mm)	6078	6058	N/A	N/A	N/A										
1/2" (13mm)	6079	6059	N/A	N/A	N/A										
3/4" (19mm) 6080		6060	6060-316	HT6060	HT6060-316										
1" (25mm)	6081	6061	6061-316	HT6061	HT6061-316										
1-1/4" (32mm)	6082	6062	6062-316	HT6062	HT6062-316										
1-1/2" (38mm)	6083	6063	6063-316	HT6063	HT6063-316										
2" (51mm)	6084	6064	6064-316	HT6064	HT6064-316										
2-1/2" (64mm)	6085	6065	N/A	N/A	N/A										
3" (76mm)	6086	6066	N/A	N/A	N/A										
4" (102mm)	6087	6067	N/A	N/A	N/A										
5" (127mm)	6088	N/A	N/A	N/A	N/A										

Line Vac Kit Models

Line Vac Kits - include the Line Vac, mounting bracket, filter separator and pressure regulator (with coupler).

Inlet/Outlet Aluminum Diameter Model		Type 303 Stainless Steel Line Vac Kit Model	Type 316 Stainless Steel Line Vac Kit Model	High Temperature Type 303 Stainless Steel Line Vac Kit Model	High Temperature Type 316 Stainless Steel Line Vac Kit Model
3/8" (10mm)	6978	6958	N/A	N/A	N/A
1/2" (13mm)	6979	6959	N/A	N/A	N/A
3/4" (19mm)	6980	6960	6960-316	HT6960	HT6960-316
1" (25mm)	6981	6961	6961-316	HT6961	HT6961-316
1-1/4" (32mm)	6982	6962	6962-316	HT6962	HT6962-316
1-1/2" (38mm)	6983	6963	6963-316	HT6963	HT6963-316
2" (51mm)	6984	6964	6964-316	HT6964	HT6964-316
2-1/2" (64mm)	6985	6965	N/A	N/A	N/A
3" (76mm)	6986	6966	N/A	N/A	N/A
4" (102mm)	6987	6967	N/A	N/A	N/A
5" (127mm)	6988	N/A	N/A	N/A	N/A



(2) Model 6083 1-1/2" (38mm) Line Vacs convey reject metal caps from a fluorescent lamp operation to a scrap bin.

	Accessories
Model #	Description
6994	Mounting Bracket for 3/8" (10mm) and 1/2" (13mm) Line Vac Units
6995	Mounting Bracket for 3/4" (19mm) and 1" (25mm) Line Vac Units
6996	Mounting Bracket for 1-1/4" (32mm) and 1-1/2" (38mm) Line Vac Units
6997	Mounting Bracket for 2" (51mm), and 2-1/2" (64mm) Line Vac Units
6998	Mounting Bracket for 3" (76mm) and 4" (102mm) Line Vac Units
6999	Mounting Bracket for 5" (127mm) Line Vac Unit
9001	Auto Drain Filter Separator, 3/8 NPT, 65 SCFM (1,841 SLPM)
9032	Auto Drain Filter Separator, 1/2 NPT, 90 SCFM (2,549 SLPM)
9002	Auto Drain Filter Separator, 3/4 NPT, 220 SCFM (6,230 SLPM)
9005	Oil Removal Filter, 3/8 NPT, 15-37 SCFM (425-1,048 SLPM)
9006	Oil Removal Filter, 3/4 NPT, 50-150 SCFM (1,415-4,248 SLPM)
9008	Pressure Regulator with Gauge, 1/4 NPT, 50 SCFM (1,415 SLPM)
9033	Pressure Regulator with Gauge, 1/2 NPT, 100 SCFM (2,832 SLPM)
9009	Pressure Regulator with Gauge, 3/4 NPT, 220 SCFM (6,230 SLPM)

Hose is available in 10', 20', 30', 40' and 50' lengths. Select the hose model number (diameter) and indicate the length with a dash. Example: A Model 6931-20 is 1" ID Hose x 20' long.

6928-	Hose 3/8" ID
6929-	Hose 1/2" ID
6930-	Hose 3/4" ID
6931-	Hose 1" ID
6932-	Hose 1-1/4" ID
6933-	Hose 1-1/2" ID
6934-	Hose 2" ID
6935-	Hose 2-1/2" ID
6936-	Hose 3" ID



If you have special requirements, please contact an Application Engineer to discuss the application.









# Threaded Line Vac™

# Low cost conveyor uses ordinary pipe!

# Ideal for long distance conveying!



The Model 140200 2 NPT Threaded Line Vac converts ordinary

pipe into a powerful conveying system for parts, scrap or trim.

### What Is The Threaded Line Vac?

A fast, low cost way to convey:

- Plastic pellets
- Scrap trim
- Textiles
- Bulk solids
- Chips

- Paper
  Small parts
  Shavings
- Sawdust
  - Granules

EXAIR's Threaded Line Vac air operated conveyors convert ordinary pipe into a powerful conveying system for parts, scrap, trim and other bulk materials. The Threaded Line Vac attaches easily to plumbing pipe couplers, making it easy to build a complete system using ordinary pipe and fittings available from any home center, hardware store or plumbers supply. Performance is the same as our standard Line Vac shown on page 111.

Threaded Line Vac conveyors are ideal for conveying large volumes of material over long distances. They eject a small amount of compressed air to produce a vacuum on one end with high output flows on the other. Response is instantaneous. Regulating the compressed air pressure provides infinite control of the conveying rate. Models from 3/4 NPT to 2 NPT are available in aluminum and stainless steel, which are suited to a wide variety of conveying applications. An optional mounting bracket permits easy mounting. No moving parts or electricity assures maintenance free operation.

### **Applications**

- Hopper loading
- Fiber tensioning
- Material conveying
- Waste/trim removal
- Chip removal
- Part transfer
- Filling operations

### Advantages

- Compact
- Quiet
- No moving parts
- Fits standard pipe
- Aluminum or stainless steel
- Available from stock
- High throughput capability



A drawer slide manufacturer conveys ball bearings with the Model 141125 1-1/4 NPT Stainless Steel Threaded Line Vac to an assembly station.

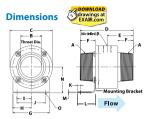


A special Threaded Line Vac has a smooth diameter for hose on the intake and threads on the exhaust that attach to PVC pipe.





### **Threaded Line Vac**



### **Threaded Line Vac Performance**

80 PSIG (5.5 BAR)	A Consui	ir nption	Vacuum			
Model	SCFM	SLPM	"H <sub>2</sub> 0	kPa		
140075, 141075, HT141075	10.70	303	-72	-18		
140100, 141100, HT141100	14.70	416	-42	-11		
140125, 141125, HT141125	25.90	733	-42	-11		
140150, 141150, HT141150	33	934	-36.8	-9		
140200, 141200, HT141200	45	1,274	-28.5	-7		

						Threa	ded L	ine Va	c Dim	ensio	ns								
1	F		в	_	_	_	_	_					_				_		
Alum.	St. St.	Heavy Duty		Pipe Size Inches		c	D	E	F	G	н	1	J	к	L	м	N	0	Р
140075	141075,	151075	3/4	in	0.50	1.88	3.88	1.88	1	2	1	0.76	1.52	0.25	1.38	0.06	1.44	0.20	1/4
1400/3	HT141075	1310/3	NPT	mm	13	48	99	48	25	51	25	19	39	6	35	2	37	5	NPT
140100	141100, 151100	1	in	0.75	2.13	4.25	2.06	1.19	2	1	0.65	1.30	0.25	1.32	0.06	1.56	0.20	1/4	
140100	HT141100	151100	NPT	mm	19	54	108	52	30	51	25	17	33	6	34	2	40	5	NPT
140125	141125,	151125	1-1/4	in	1	2.38	4.63	2.25	1.38	2.50	1.25	1	2	0.31	1.61	0.06	1.68	0.28	1/4
140125	HT141125	151125	NPT	mm	25	60	118	57	35	64	32	25	51	8	41	2	43	7	NPT
140150	141150,	151150	1-1/2	in	1.25	2.75	4.63	2.25	1.38	2.50	1.25	0.86	1.73	0.25	1.44	0.06	1.88	0.28	3/8
140150	HT141150	131150	NPT	mm	32	70	118	57	35	64	32	22	44	6	37	2	48	7	NPT
140200	141200,	151200	2	in	1.75	3.25	4.63	2.25	1.38	3	1.50	1.17	2.34	0.28	1.48	0.06	2.13	0.28	3/8
140200	HT141200	151200	NPT	mm	44	83	118	57	35	76	38	30	59	7	38	2	54	7	NPT

### Threaded Line Vac Models

#### Threaded Line Vac Only

Threaded Line Vac Kits - include the Line Vac, mounting bracket, filter separator and pressure regulator (with coupler).

Inlet/Outlet Thread Size	Aluminum Threaded Line Vac Only Model	Aluminum Threaded Line Vac Kit Model	Type 303 Stainless Steel Threaded Line Vac Only Model	Type 303 Stainless Steel Threaded Line Vac Kit Model	High Temperature Type 303 Stainless Steel Threaded Line Vac Only Model	High Temperature Type 303 Stainless Steel Threaded Line Vac Kit Model
3/4 NPT	140075	142075	141075	143075	HT141075	HT143075
1 NPT	140100	142100	141100	143100	HT141100	HT143100
1-1/4 NPT	140125	142125	141125	143125	HT141125	HT143125
1-1/2 NPT	140150	142150	141150	143150	HT141150	HT143150
2 NPT	140200	142200	141200	143200	HT141200	HT143200

Accessories				
Model #	Description			
6995	Mounting Bracket for 3/4" (19mm) and 1" (25mm) Line Vac Units			
6996	Mounting Bracket for 1-1/4" (32mm) and 1-1/2" (38mm) Line Vac Units			
6997	Mounting Bracket for 2" (51mm) Line Vac Unit			
9001	Auto Drain Filter Separator, 3/8 NPT, 65 SCFM (1,841 SLPM)			
9005	Oil Removal Filter, 3/8 NPT, 15-37 SCFM (425-1,048 SLPM)			
9008	Pressure Regulator with Gauge, 1/4 NPT, 50 SCFM (1,415 SLPM)			





Threaded Line Vac Kits include the Threaded Line Vac, mounting bracket, filter separator and pressure regulator (with coupler).









### **Heavy Duty Line Vac**



## Heavy Duty Line Vac™

Our most powerful Line Vac moves high volumes of material and resists wear!





### What Is The Heavy Duty Line Vac?

The Heavy Duty Line Vac is EXAIR's most powerful conveyor. The appearance is similar to the standard Line Vac but performance has been boosted dramatically. The Heavy Duty Line Vac has been engineered to convey materials over longer vertical and horizontal distances. The hardened alloy construction helps prevent premature wear that could occur with ordinary aluminum or stainless steel Line Vacs.

### Why The Heavy Duty Line Vac?

Many applications require the materials be transported over longer distance. The Heavy Duty Line Vac can move more material over longer lengths. They have been designed for rugged, industrial applications.

The table below gives a quick comparison of our Light Duty Line Vac, standard Line Vac, and the Heavy Duty Line Vac models. For comparison, the test shows the 2" (51mm) model of each style conveying the same material over various lengths. Heavy Duty Line Vac conveys more material in less time.

	Rock Salt Conveying Rate Comparison		
	100 Feet (30.5m)	200 Feet (61m)	
Model 130200 2" (51mm) Light Duty Line Vac	166 lbs/hr. (75.3 kg/hr.)	N/A	
Model 6084 2" (51mm) Line Vac	334 lbs/hr. (151.5 kg/hr.)	85 lbs/hr. (38.6 kg/hr.)	
Model 150200 2" (51mm) Heavy Duty Line Vac	524 lbs/hr. (237.7 kg/hr.)	200 lbs/hr. (90.7 kg/hr.)	

Horizontal conveying tested at 80 PSIG (5.5 BAR)

### Applications

- Hopper loading
- Fiber tensioning
- Material conveying
- Waste/trim removal
- Chip removal
- Part transfer
- Filling operations

#### **Advantages**

- Hardened alloy construction
- Highest throughput capability
- Compact
- Ouiet
- No moving parts
- · Fits standard hose, tube and pipe
- Available from stock



Air Ope Conve

The hardened alloy construction of the Heavy Duty Threaded Line Vac resists wear when conveying abrasive steel shot.



Metal parts are conveyed with the Model 150200 2" (51mm) Heavy Duty Line Vac as they drop off the edge of the conveyor.





### **Heavy Duty Line Vac**



#### **Heavy Duty Threaded Line Vac**

EXAIR's Heavy Duty Threaded Line Vac air operated conveyors convert ordinary pipe into a powerful conveying system for parts, scrap, trim and other bulk materials. The engineered Heavy Duty Threaded Line Vac attaches easily to ordinary NPT pipe and fittings available from any home center, hardware store or plumbers supply. With its hardened alloy construction, the Heavy Duty Threaded Line Vac withstands premature wear which could occur with aluminum and stainless steel.

### **Heavy Duty Line Vac Performance**

80 PSIG (5.5 BAR)	Size		Air Consumption		Vacuum	
Model	in	mm	SCFM	SLPM	"H <sub>2</sub> 0	kPa
150075, 151075	0.75	19	26	736	-144	-36
150100, 151100	1	25	35	991	-105	-26
150125, 151125	1.25	32	49	1,388	-83	-21
150150, 151150	1.50	38	55	1,557	-60	-15
150200, 151200	2	51	75	2,124	-42	-10

### Dimensions



For Heavy Duty Line Vac Dimensio	ons, see:
Line Vac	.pg 112
Threaded Line Vac	.pg 118

#### Heavy Duty Line Vac Models

#### Heavy Duty Line Vac Only

Heavy Duty Line Vac Kits - include the Line Vac, mounting bracket, filter separator and pressure regulator (with coupler).

Inlet/Outlet Diameter	Heavy Duty Line Vac Only Model	Heavy Duty Line Vac Kit Model	Inlet/Outlet Thread Size	Heavy Duty Threaded Line Vac Only Model	Heavy Duty Threaded Line Vac Kit Model
3/4" (19mm)	150075	152075	3/4 NPT	151075	153075
1" (25mm)	150100	152100	1 NPT	151100	153100
1-1/4" (32mm)	150125	152125	1-1/4 NPT	151125	153125
1-1/2" (38mm)	150150	152150	1-1/2 NPT	151150	153150
2" (51mm)	150200	152200	2 NPT	151200	153200



An automotive manufacturer vacuums chips from drive train differentials with a Model 150200 2" (51mm) Heavy Duty Line Vac.

If you have special requirements, please contact an Application Engineer to discuss the application.





Heavy Duty Line Vac Kits include a Heavy Duty Line Vac, mounting bracket, filter separator and pressure regulator (with coupler).



Accessories					
Model #	Description				
6995	Mounting Bracket for 3/4" (19mm) and 1" (25mm) Line Vac Units				
6996	Mounting Bracket for 1-1/4" (32mm) and 1-1/2" (38mm) Line Vac Units				
6997	Mounting Bracket for 2" (51mm) Line Vac Unit				
9001	Auto Drain Filter Separator, 3/8 NPT, 65 SCFM (1,841 SLPM)				
9032	Auto Drain Filter Separator, 1/2 NPT, 90 SCFM (2,549 SLPM)				
9002	Auto Drain Filter Separator, 3/4 NPT, 220 SCFM (6,230 SLPM)				
9005	Oil Removal Filter, 3/8 NPT, 15-37 SCFM (425-1,048 SLPM)				
9006	Oil Removal Filter, 3/4 NPT, 50-150 SCFM (1,415-4,248 SLPM)				
9008	Pressure Regulator with Gauge, 1/4 NPT, 50 SCFM (1,415 SLPM)				
9033	Pressure Regulator with Gauge, 1/2 NPT, 100 SCFM (2,832 SLPM)				
9009	Pressure Regulator with Gauge, 3/4 NPT, 220 SCFM (6,230 SLPM)				

Hose is available in 10', 20', 30', 40' and 50' lengths. Select the hose model number (diameter) and indicate the length with a dash. Example: A Model 6931-20 is 1" ID Hose x 20' long.

6930-	Hose 3/4" ID
6931-	Hose 1" ID
6932-	Hose 1-1/4" ID
6933-	Hose 1-1/2" ID
6934-	Hose 2" ID







### **Light Duty Line Vac**

Built to Last



# Light Duty Line Vac™

An effective way to convey small volumes of material over short distances!

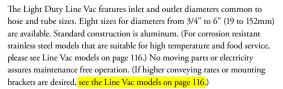


### What Is The Light Duty Line Vac?

EXAIR's Light Duty Line Vac is the ideal way to convey small volumes of materials over short distances. Like the Line Vac shown on page 111, the Light Duty Line Vac converts an ordinary hose or tube into a conveyor for scrap, trim and bulk materials.

### Why The Light Duty Line Vac?

When lower throughputs at short distances are desired, the Light Duty Line Vac is a good choice. This simplified design utilizes a two-part threaded construction to provide effective conveying at a lower cost. Air consumption is reduced to a volume appropriate for moving small volumes of material at short distances. Conveying rates are easy to control by regulating the compressed air supply pressure.



### **Applications**

- Hopper loading
- Fiber tensioning
- Material conveying
- Waste/trim removal
- Chip removal
- Part transfer
- Filling operations

#### Advantages

- Compact
- Quiet
- No moving parts
- · Fits standard hose or tube
- Aluminum
- Eight sizes
- Moderate throughput capability



The low cost Model 130200 2" (51mm) Light Duty Line Vac conveys fibers to fill pillows, stuffed animals, diapers, etc.



A Model 130125 1-1/4" (32mm) Light Duty Line Vac can fill or empty the packing peanuts from shipping cartons.





### **Light Duty Line Vac**



Light Duty Line Vacs are available in eight sizes for diameters from 3/4" to 6" (19 to 152mm).

Light Duty Line Vac Dimensions								
Model #		А	В	с	D	E	F	G
130075	in	0.75	0.50	1.88	4.53	2.31	1.06	1/4
130075	mm	19	13	48	115	59	27	NPT
130100	in	1	0.75	2.13	4.53	2.41	1.06	1/4
130100	mm	25	19	54	115	61	27	NPT
130125	in	1.25	1	2.38	4.53	2.41	1.06	1/4
130125	mm	32	25	60	115	61	27	NPT
130150	in	1.50	1.25	2.75	4.63	2.41	1.06	3/8
130130	mm	38	32	70	117	61	27	NPT
130200	in	2	1.75	3.25	4.66	2.47	1.06	3/8
130200	mm	51	45	83	118	63	27	NPT
130300	in	3	2.75	4.25	5.06	2.75	1.06	3/8
130300	mm	76	70	108	129	70	27	NPT
130400	in	4	3.75	5.25	5.06	2.75	1.06	1/2
150400	mm	102	95	133	129	70	27	NPT
130600	in	6	5.75	7.38	5.56	2.88	1.06	1/2
130600	mm	152	146	187	141	73	27	NPT

### Light Duty Line Vac Systems

### Light Duty Line Vac Models

#### Light Duty Line Vac Only

Light Duty Line Vac Kits - include the Light Duty Line Vac, filter separator and pressure regulator (with coupler).

Inlet/Outlet Diameter	Light Duty Line Vac Only Model	Light Duty Line Vac Kit Model
3/4" (19mm)	130075	132075
1" (25mm)	130100	132100
1-1/4" (32mm)	130125	132125
1-1/2" (38mm)	130150	132150
2" (51mm)	130200	132200
3" (76mm)	130300	132300
4" (102mm)	130400	132400
6" (152mm)	130600	132600



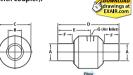
Accessories				
Model #	Description			
9001	Auto Drain Filter Separator, 3/8 NPT, 65 SCFM (1,841 SLPM)			
9002	Auto Drain Filter Separator, 3/4 NPT, 220 SCFM (6,230 SLPM)			
9005	Oil Removal Filter, 3/8 NPT, 15-37 SCFM (425-1,048 SLPM)			
9006	Oil Removal Filter, 3/4 NPT, 50-150 SCFM (1,415-4,248 SLPM)			
9008	Pressure Regulator with Gauge, 1/4 NPT, 50 SCFM (1,415 SLPM)			
9009	Pressure Regulator with Gauge, 3/4 NPT, 220 SCFM (6,230 SLPM)			

Hose is available in 10', 20', 30', 40' and 50' lengths. Select the hose model number (diameter) and indicate the length with a dash. Example: A Model 6931-20 is 1" ID Hose x 20' long.

Hose 3/4" ID
Hose 1" ID
Hose 1-1/4" ID
Hose 1-1/2" ID
Hose 2" ID
Hose 3" ID



Kits include a Light Duty Line Vac, filter separator and pressure regulator (with coupler).



#### **Light Duty Performance**

80 PSIG (5.5 BAR)	Air Consumption	
Model #	SCFM	SLPM
130075	7.30	207
130100	10.70	303
130125	14.70	501
130150	20	566
130200	27.50	778
130300	45	1,274
130400	58.50	1,656
130600	80.20	2,270



PVC hose is available in lengths up to 50' (15.2m) and diameters up to 3" (76mm).









**Electronic flow control minimizes** compressed air use for blow off. drying, cooling, conveying and static elimination operations!

### **Dramatically reduces compressed** air costs by turning off the air when no part is present!

### What Is The EFC?

EXAIR's EFC™ is a user-friendly electronic flow control for



CF

compressed air that is designed to minimize compressed air use on blow off, drying, cooling, conveying and static elimination operations. The EFC combines a photoelectric sensor with a timing control that limits compressed air use by turning it off when no part is present. The timing control permits easy tuning to the application requirements while providing flexibility in sensing distance. The EFC also has eight programmable on and off modes.

### Why The EFC?

For most companies, the air compressor uses more electricity than any other type of equipment. One simple operation that uses compressed air can easily waste thousands of those electricity dollars per year if not properly controlled. The EFC has been designed to improve efficiency by minimizing compressed air use and, as a result, reduce compressed air costs. It turns on the air only when a part is present and provides just enough air to complete a specific task or operation.

The EFC has an easy electrical connection for voltages from 100 to 240VAC, 50/60Hz making it suitable for applications throughout the world. The compact photoelectric sensor has a sensitivity adjustment and detects objects up to 3' (1m) away. The sensor has superior immunity to noise and inductive loads that are common to industrial environments and installs easily in tight spaces with the supplied mounting bracket. The control system provides flexibility with numerous valve operating modes and timing delays. The polycarbonate enclosure is suitable for use in a wide range of applications including those located in wet environments.

<ul> <li>Auto body blowoff</li> <li>Package cleaning</li> <li>Part drying after wash</li> <li>Dust removal</li> <li>Scrap removal</li> <li>Filling operations</li> <li>Cooling hot parts</li> <li>Neutralizing static</li> <li>Cleaning molded parts</li> </ul>	<ul> <li>Easy electrical hook-up; 100-240VAC, 50/60Hz</li> <li>NEMA 4/IP66 environments</li> <li>Compact sensor for mounting in tight spaces</li> <li>Eight function analog timer for on/off, pulsing and delay control</li> <li>Timer setting from 0.10 sec. to 120 hrs.</li> <li>Sensor withstands water and dust for accurate readings</li> <li>Sensor has superior immunity to noise and inductive loads</li> <li>Sensor has long distance sensing up to 3 feet (1m)</li> </ul>	
5	Electronic Flow Control	Photoelectric senso

### EFC Electronic Flow Control, 40 SCFM (1,133 SLPM), solenoid valve, 1/4 NPT EFC Electronic Flow Control, 100 SCFM (2,832 SLPM), solenoid valve, 1/2 NPT EFC Electronic Flow Control, 200 SCFM (5,664 SLPM), solenoid valve, 3/4 NPT EFC Electronic Flow Control, 350 SCFM (9,911 SLPM), solenoid valve, 1 NPT



and dust



9056

9057

9064

